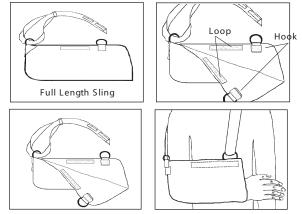
Classic Arm Sling, Universal

Application Instructions



- 1. Depending on arm length, size sling by adjusting the hook and loop on the inside of the sling.
- 2. Fold material over as shown above and attach hook and loop.
- 3. Position open sling on affected arm and secure strap around neck.



Manufactured For:

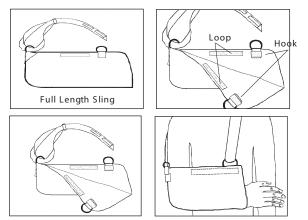
Breg, Inc. 2885 Loker Ave. East Carlsbad, CA 92010 U.S.A. P: 800-321-0607 F: 800-329-2734

www.breg.com

AW - 1.94007 Rev D 1212

Classic Arm Sling, Universal

Application Instructions



- 1. Depending on arm length, size sling by adjusting the hook and loop on the inside of the sling.
- 2. Fold material over as shown above and attach hook and loop.
- Position open sling on affected arm and secure strap around neck.



Manufactured For:

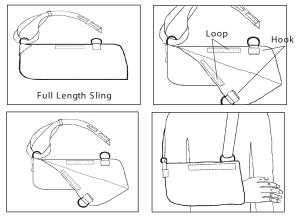
Breg, Inc. 2885 Loker Ave. East Carlsbad, CA 92010 U.S.A. P: 800-321-0607 F: 800-329-2734

www.breg.com

AW - 1.94007 Rev D 1212

Classic Arm Sling, Universal

Application Instructions



- 1. Depending on arm length, size sling by adjusting the hook and loop on the inside of the sling.
- 2. Fold material over as shown above and attach hook and loop.
- 3. Position open sling on affected arm and secure strap around neck.



Manufactured For:

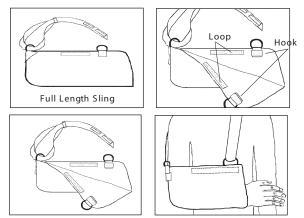
Breg, Inc. 2885 Loker Ave. East Carlsbad, CA 92010 U.S.A. P: 800-321-0607 F: 800-329-2734

www.breg.com

AW - 1.94007 Rev D 1212

Classic Arm Sling, Universal

Application Instructions



- 1. Depending on arm length, size sling by adjusting the hook and loop on the inside of the sling.
- 2. Fold material over as shown above and attach hook and loop.
- 3. Position open sling on affected arm and secure strap around neck.



Manufactured For:

Breg, Inc. 2885 Loker Ave. East Carlsbad, CA 92010 U.S.A. P: 800-321-0607 F: 800-329-2734

www.breg.com

AW - 1.94007 Rev D 1212