## Lace-Up Ankle Brace

FITTING INSTRUCTIONS

## G W

WARNING: CAREFULLY READ FITTING INSTRUCTIONS AND WARNINGS PRIOR TO USE.

THIS DEVICE WILL NOT PREVENT OR REDUCE ALL INJURIES. PROPER REHABILITATION AND ACTIVITY MODIFICATION ARE WARNING:

ALSO AN ESSENTIAL PART OF A SAFE TREATMENT PROGRAM.

**CAUTION:** FOR SINGLE PATIENT USE ONLY.

CAUTION: IF YOU EXPERIENCE INCREASED PAIN, SWELLING, OR ANY ADVERSE REACTIONS WHILE USING THIS PRODUCT,

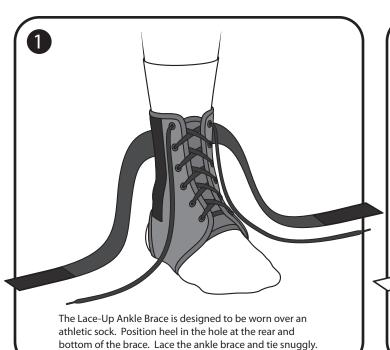
IMMEDIATELY CONSULT YOUR MEDICAL PROFESSIONAL.

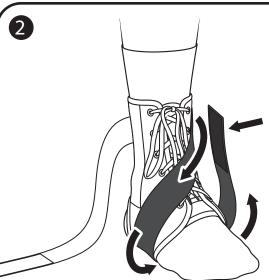


## Manufactured for:

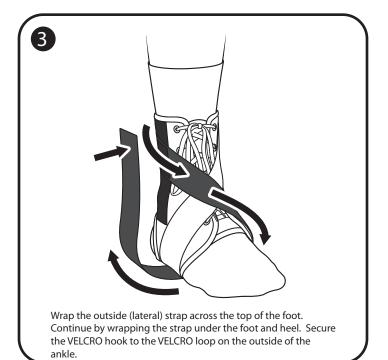
**Breg, Inc.** 2885 Loker Ave. East Carlsbad, CA 92010 U.S.A. P: 800-321-0607 F: 800-329-2734 www.breg.com

AW-1.90062 Rev B 1012





Wrap the inside (medial) strap across the top of the foot. Continue by wrapping the strap under the foot and heel. Secure the VELCRO® hook to the VELCRO loop on the inside of the ankle. Pull strap tight to ensure proper performance.





CARE AND CLEANING: Hand wash in cold water with mild detergent, rinse, AIR DRY.