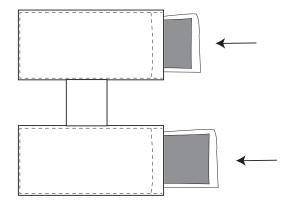
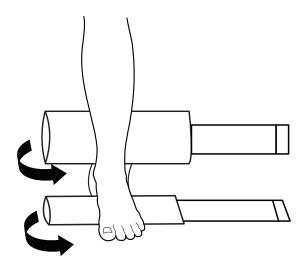
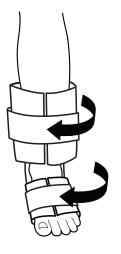
Polar Care Gel Wrap Ankle

APPLICATION INSTRUCTIONS

- 1. Remove wrap and insert gel packs into pockets. Note: Place gel packs into freezer until frozen.
- 2. Lay gel wrap flat.
- 3. Place heel on the elastic strap connecting the two gel packs, with your foot overlapping the gel wrap.
- 4. Wrap the upper straps around your ankle.
- 5. Wrap the lower straps around your foot.
- 6. Never apply a frozen or heated pack directly onto the skin.
- 7. Always follow your physician's or healthcare provider's specific cold therapy treatment.









Breg, Inc.

2885 Loker Ave. E, Carlsbad, CA 92010 USA Toll Free Tel: 1-800-321-0607 Local: +1-760-795-5440 Fax: +1-760-795-5295 www.Breg.com © 2016 Breg, Inc. All rights reserved.

M.2615 Rev A 03/16